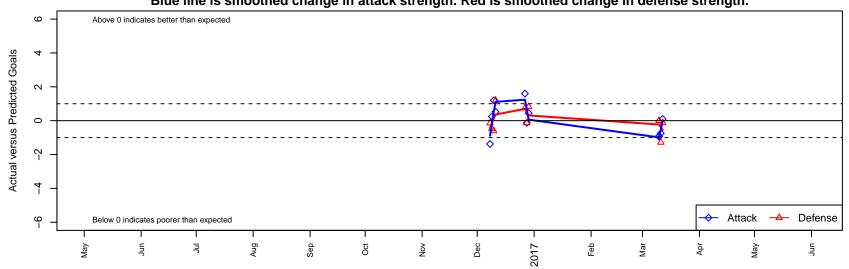
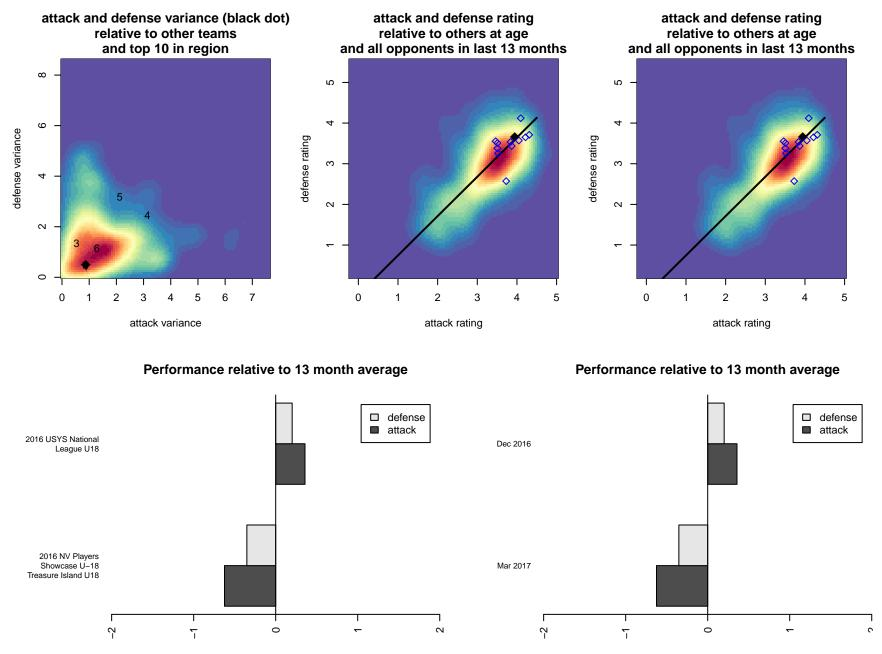
## **Dallas Texans Red B99**

, TXN B99 total strength=1897 attack=51.59 defense=38.81 alt names used: DALLAS TEXANS 99B RED (F:00BREDDALLA 2016 USYS National League U18 Dallas Texans 99 Red (TX-N)

Venues played: 2016 NV Players Showcase U-18 Treasure Isla

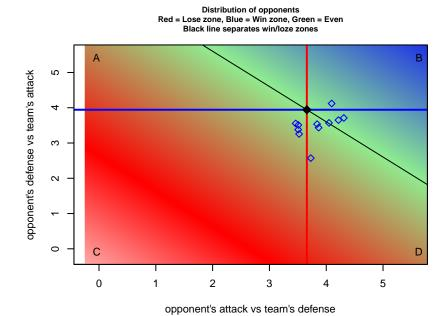
**Dallas Texans Red B99** Dots are actual minus expected GF (blue circles) and GA (red triangles). Blue line is smoothed change in attack strength. Red is smoothed change in defense strength.





average number of goals per game relative to expected

average number of goals per game relative to expected



olot. A=Neither has attack advantage, B=Opponent has both attack and defense advantage, C=Opponent has both attack and defense disadvantage, D=Both have

date	home		away		venue	pred.home	pred.away
2017-03-12	FRAM Premier B99	1	Dallas Texans Red B99	2	2016 NV Players Showcase U-18 Treasure I	0.87	1.90
2017-03-11	Dallas Texans Red B99	1	Wolfpack SC B99	2	2016 NV Players Showcase U-18 Treasure I	1.74	0.72
2017-03-10	Dallas Texans Red B99	1	Pateadores MV B99	1	2016 NV Players Showcase U-18 Treasure I	1.91	1.01
2017-03-10	Albion SC Academy II B99	1	Dallas Texans Red B99	3	2016 NV Players Showcase U-18 Treasure I	1.00	3.94
2016-12-29	Dallas Texans Red B99	2	Ambush Red B99	0	2016 USYS National League U18	1.55	0.82
2016–12–28	Dallas Texans Red B99	2	North United Premier B99	1	2016 USYS National League U18	2.13	0.87
2016-12-27	Arlington SA Red B99	1	Dallas Texans Red B99	3	2016 USYS National League U18	1.75	1.40
2016–12–11	El Camino Real Salinas Pumas B99	0	Dallas Texans Red B99	2	2016 USYS National League U18	1.20	1.48
2016–12–10	Dallas Texans Red B99	3	Elm Grove B99	2	2016 USYS National League U18	1.80	1.40
2016–12–09	Ohio Premier Green B99	2	Dallas Texans Red B99	1	2016 USYS National League U18	1.52	0.76
2016-12-08	Dallas Texans Red B99	0	Strikers FC North B99	2	2016 USYS National League U18	1.38	1.86